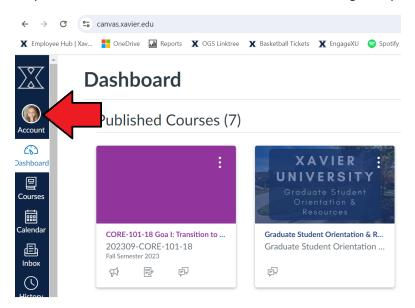
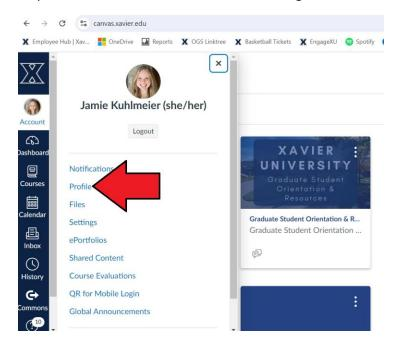
Steps to Input Information into Your Canvas Profile

Step 1: Log into Canvas (https://canvas.xavier.edu/).

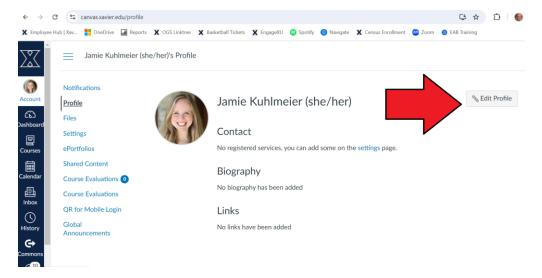
Step 2: Click on the Account Button in the left-hand navigation pane.



Step 3: Click on Profile under the Account Navigation Pane.



Step 4: Click on the Edit Profile button on the right-hand side of the profile page.



Step 5: Answer the following questions and input the questions and answers into your Biography section on Canvas and hit Save.

- 1. Where are you from and where are you currently?
- 2. What is your career field?
- 3. What is your favorite hobby? favorite food? favorite movie?
- 4. What are your career goals after you finish your degree?
- 5. What skills are you hoping to strengthen through your graduate program?

